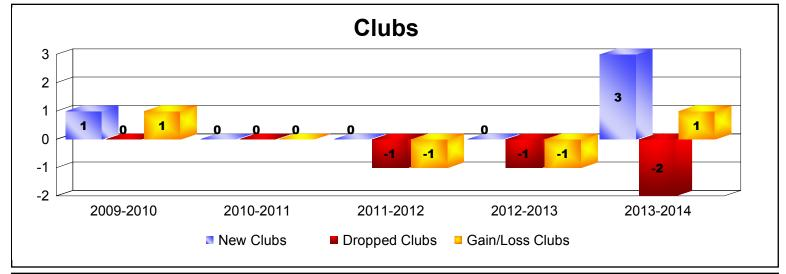
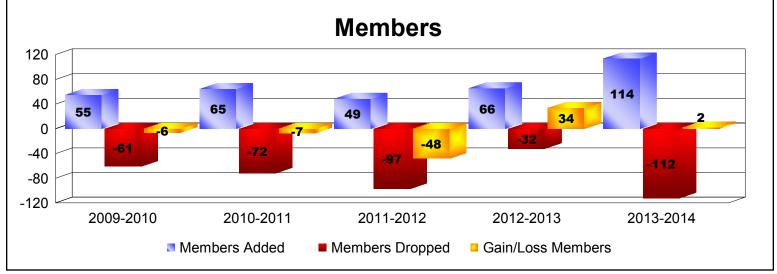
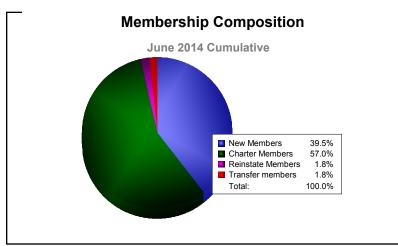
District J 2

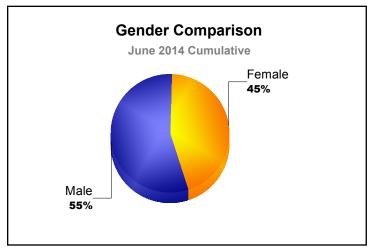
As of June 2014 Cumulative

Year	New Clubs	Dropped Clubs	Gain/ Loss Clubs	New Members	Charter Members	Reinstate Members	Transfer Members	Total Member Added	Total Members Dropped	Gain/ Loss Members
2009-2010	1	0	1	29	22	2	2	55	-61	-6
2010-2011	0	0	0	62	0	3	0	65	-72	-7
2011-2012	0	-1	-1	47	0	1	1	49	-97	-48
2012-2013	0	-1	-1	63	0	2	1	66	-32	34
2013-2014	3	-2	1	45	65	2	2	114	-112	2
Average	1	-1	0	49	17	2	1	70	-75	-5









MBR0065 Page 1 of 1 9/2/2014 12:32:37PM